

# Daily Derivatives & Market Report

#### **CONTENTS**

Page No.	Particulars
2	Market Summary
3	Nifty Futures – Derivatives Snap
4	Bank Nifty Futures – Derivatives Snap
5	Activity in Nifty Options
6	What do Nifty Technical suggest
7	Derivative Analysis
8	Disclaimer

# Index Trend Analysis

Pivot(Daily)	Close	S2	S1	Pivot	R1	R2	Daily	Weekly	Monthly
Nifty	10155	10077	10116	10172	10211	10266	Sell	Sell	Sell
Sensex	33136	32903	33020	33187	33304	33472	Sell	Sell	Sell
Nifty Futures	10181	10080	10131	10198	10249	10316	Sell	Sell	Sell
Bank Nifty	24256	24057	24156	24308	24407	24559	Sell	Sell	Sell
CNX IT	12609	12476	12543	12620	12687	12765	Sell	Sell	Sell



#### Market Summary

Domestic Indices	Close	Points	% Chg
SENSEX	33136.2	139.4	0.4
NIFTY	10155.3	30.9	0.3
MIDCAP	16031.7	35.9	0.2
SMLCAP	17244.4	52.5	0.3
BSEFMC	10291.1	27.9	0.3
AUTO	24119.3	-28.4	-0.1
POWER	2145.6	9.0	0.4
REALTY	2326.5	17.4	0.8
BSE IT	12263.2	33.4	0.3
BANKEX	27255.6	61.8	0.2
OILGAS	14665.2	47.3	0.3
METAL	13416.1	-72.7	-0.5

Currency Futures	Close	Pre. Pts	% Chg
26-Mar-18 EUR-INR	80.13	80.36	-0.29
26-Mar-18 USD-INR	65.26	65.27	-0.01
26-Mar-18 GBP-INR	91.75	91.49	0.29
26-Mar-18 JPY-INR	61.35	61.30	0.07

Advance/ Decline	Adv	Dec	Un Ch.
NSE	719	767	80
BSE	1286	1417	157

FII/DII Capital Mkt*	Buy	Sell	Net
FII	5515	5416	98
DII	3692	3494	198

\*NOTE: - FII AND DII data figure is provisional

#### Market Commentary

Extending previous session's rally, Indian equity benchmarks ended the Wednesday's trade in green terrain with frontline gauges recapturing their crucial 10,150 (Nifty) and 33,100 (Sensex) levels, ahead of outcome of the US Federal Reserve policy meet. The Fed is expected to raise interest rates at its first policy meeting under Chairman Jerome Powell and may signal more hikes are coming in response to tax cuts and government spending that could further stoke a robust US economy. Markets started the session on an optimistic note as traders took some encouragement with former governor of Reserve Bank of India Raghuram Rajan's statement that India should be thinking of the next 10 to 20 years when it would need a massive push to create jobs. Rajan enlightened that India could achieve even 10% growth if it built infrastructure, cleared the way for companies, eased the way for them to do business, and improved the quality of human capital including healthcare and education. Traders also get some support with a foreign brokerage report that India remains vulnerable in its external position, but this does not pose any concern about the country's macro stability and is quite manageable. The report added that India's CAD doubled from 0.7% of GDP in 2016-17 to 1.4% in 2017-18 and the widening of CAD is likely to continue in the next financial year as well albeit at a slower pace.

On the global front, European markets were trading in red in early deals as investors awaited a likely hike in US interest rates later in the day. British workers' overall pay rose at the fastest pace in nearly two-and-a-half years over the three months to January, bolstering the chances that the Bank of England will raise borrowing costs in May.

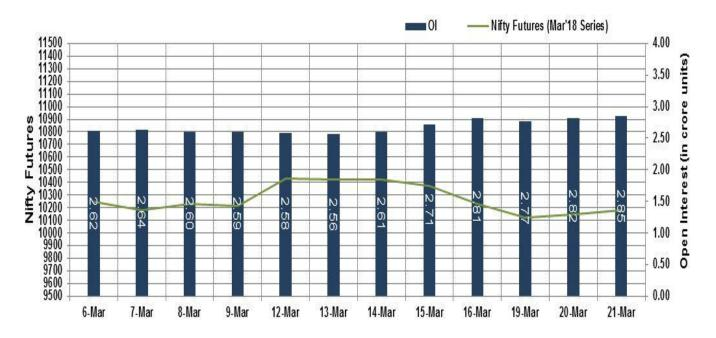
### Market Turnover & FII Derivative Data

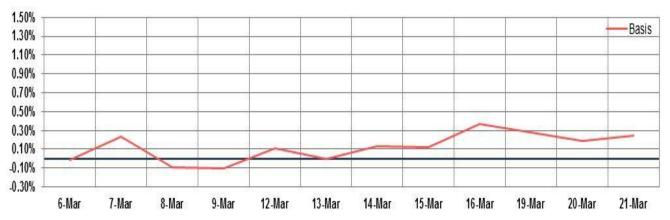
Market TO	Current	Previous	Net%
BSE CASH	3277	3552	(8)
NSE CASH	28411	27611	3
NSE FO	814332	644895	26

FII Derivatives	Buy	Sell	Net
Ind. Futures	2047	3339	(1292)
Ind. Options	90950	90580	370
Stk. Futures	9432	8187	1245
Stk. Options	5020	5001	19



## Nifty Futures







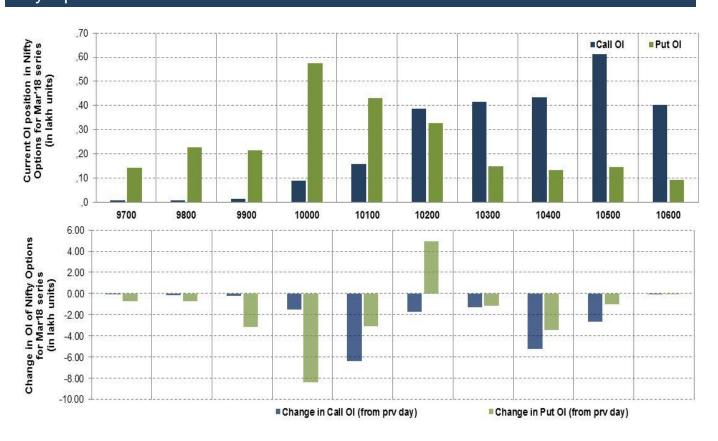
## Bank Nifty Futures







### Nifty Options



Note – Change in OI of Nifty Options refers to change from previous trading day Source-NSE, SIHL Derivatives Research (Institutional Equities)

- → Among Nifty calls 10,500 SP from the March month expiry was the most active call with a reduction of 0.27 million in open interest.
- → Among Nifty puts, 10,000 SP from the March month expiry was the most active put with a reduction of 0.84 million open interests.
- → The maximum OI outstanding for Calls was at 10,500 SP (6.12mn) and that for Puts was at 10,000 SP (5.75mn)



### Nifty Technical & Indices Levels



Nifty Cash prices have settled at 10155.25 up by 0.31% from its previous close. On the upper side it has resistance of 10200 and 10250 levels, while lower side it has support of 10100 and 10050 levels. Intraday traders should be cautious and take position accordingly.



Fresh Longs ↑ Open Interest ↑ Pr					
Script	Prev. OI	Cur. OI	% Chg. OI	LTP	Price % Chg
OFSS	113,100	121,350	7.29	3841.10	0.66
CHOLAFIN	428,000	445,000	3.97	1453.95	0.23
NTPC	27,512,000	28,288,000	2.82	169.90	2.04
SRTRANSFIN	2,576,400	2,629,200	2.05	1403.70	1.41
Short-Covering <b>→</b> Open Interest	Price				
Script	Prev. OI	Cur. OI	% Chg. Ol	LTP	Price % Chg
RAYMOND	4,016,000	3,616,800	-9.94	935.00	2.09
BALRAMCHIN	15,942,500	14,231,000	-10.74	93.65	8.71
JSWSTEEL	58,641,000	51,780,000	-11.70	288.85	0.77
MINDTREE	2,230,800	1,950,000	-12.59	792.95	2.01
Fresh Shorts ↑ Open Interest ↓ P					
Script	Prev. OI	Cur. OI	% Chg. OI	LTP	Price % Chg
UBL	814,800	1,002,400	23.02	964.60	-4.29
AMBUJACEM	15,632,500	17,127,500	9.56	230.65	-0.39
REPCOHOME	943,200	1,026,900	8.87	559.90	-1.24
PVR	628,400	666,400	6.05	1234.65	-2.68
Long Unwinding   ◆ Open Interest					
Script	Prev. OI	Cur. OI	% Chg. Ol	LTP	Price % Chg
AUROPHARMA	21,919,200	20,336,000	-7.22	564.60	-1.43
BERGEPAINT	1,289,200	1,185,800	-8.02	243.90	-0.53
KPIT	10,017,000	9,189,000	-8.27	229.25	-1.16
JINDALSTEL	36,715,500	33,142,500	-9.73	231.15	-1.45



#### Disclaimer:

The Information provided by SMS or in newsletter or in any document has been prepared by Shah Investor's Home Ltd (SIHL). The Information provided by SMS or in newsletter does not constitute an offer or solicitation for the purchase or sale of any financial instrument or as an official confirmation of any transaction. The information contained herein is from publicly available data or other sources believed to be reliable, but we do not represent that it is accurate or complete and it should not be relied on as such. SIHL or any of its affiliates/ group companies shall not be in any way responsible for any loss or damage that may arise to any person from any inadvertent error in the information contained in this report or SMS. This Information provided by SMS, reports or in newsletter is provided for assistance only and is not intended to be and must not alone be taken as the basis for an investment decision. The user assumes the entire risk of any use made of this information. Each recipient of this Information provided by SMS, report or in newsletter should make such investigation as it deems necessary to arrive at an independent evaluation of an investment in the securities of companies referred to in this information provided by SMS, report or in newsletter (including the merits and risks involved), and should consult his own advisors to determine the merits and risks of such investment. The investment discussed or views expressed may not be suitable for all investors. This information is strictly confidential and is being furnished to you solely for your information.

The information should not be reproduced or redistributed or passed on directly or indirectly in any form to any other person or published, copied, in whole or in part, for any purpose. The information provided by report or SMS is not directed or intended for distribution to, or use by, any person or entity who is a citizen or resident of or located in any locality, state, country or other jurisdiction, where such distribution, publication, availability or use would be contrary to law, regulation or which would subject SIHL and affiliates/ group companies to any registration or licensing requirements within such jurisdiction. The distribution of this Information provided by SMS or in newsletter in certain jurisdictions may be restricted by law, and persons in whose possession this Information provided by SMS or in newsletter comes, should inform themselves about and observe, any such restrictions. The information given or Information provided by SMS, report or in newsletter is as of the date of the issue date of report or the date on which SMS provided and there can be no assurance that future results or events will be consistent with this information. This information is subject to change without any prior notice. SIHL reserves the right to make modifications and alterations to this statement as may be required from time to time. However, SIHL is under no obligation to update or keep the information current.

Nevertheless, SIHL is committed to providing independent and transparent recommendation to its client and would be happy to provide any information in response to specific client queries. Neither SIHL nor any of its affiliates, group companies, directors, employees, agents or representatives shall be liable for any damages whether direct, indirect, special or consequential including lost revenue or lost profits that may arise from or in connection with the use of the information. Past performance is not necessarily a guide to future performance. The disclosures of interest statements incorporated in the Information provided by SMS, report or in newsletter are provided solely to enhance the transparency and should not be treated as endorsement of the views expressed in the report. The analyst for this report certifies that all of the views expressed in this report accurately reflect his or her personal views about the subject company or companies and its or their securities, and no part of his or her compensation was, is or will be, directly or indirectly related to specific recommendations or views expressed in this report.

#### About Us:

Shah Investor's Home Ltd (SIHL) is an ISO 9001:2008 Certified financial Services Company established in 1994 at Ahmadabad, Gujarat. Customer satisfaction is guaranteed through our diversified product portfolio, professional management and customer first attitude. SIHL was the first broking house in Gujarat with membership in National Securities Depository Ltd (NSDL) and was the first broking name providing services in NSE F&O in Ahmedabad. Today, SIHL ranks among the top most players in Gujarat in retail stock broking area with 45 branches, 350 franchisee across India and providing service to more than 1,25,000 clients.